4 training guide

Guide to... QUOTE BUILDER

plan.com

Introducing v4 training guides

Welcome to the v4 partner training guides

These guides pull together everything you need to know about v4, giving you the responsiveness required to win and support customers.

There are two types of training guides:

- Introducing... guides are top-level guides that explain how to navigate and understand the portal.
- Guide to... guides are more in-depth, step-by-step documents that explain specific features and actions.

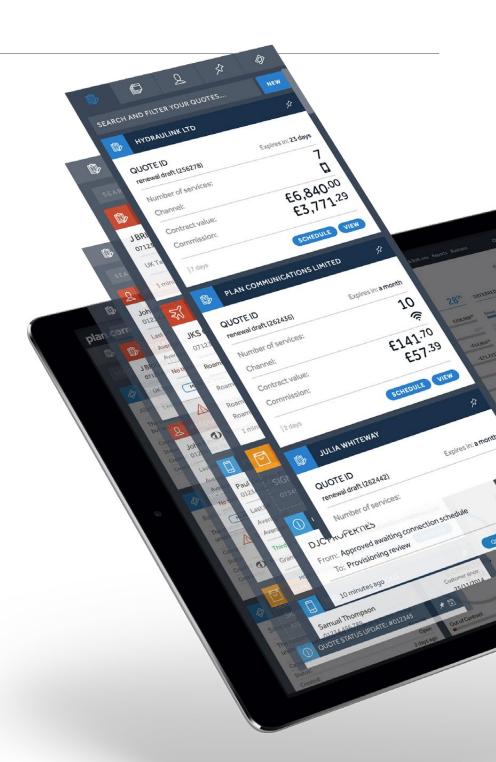
This is the Guide to the **Quote Builder**, which forms part of the v4 Partner Feed.

These guides aren't for everyone... some areas of the v4 portal are only available to people with certain permissions. If you can't access a certain section or feature, please contact your primary user.

Related guides

INTRODUCING... THE FEED

GUIDE TO... PERMISSIONS



Contents

Introducing the Quote Builder	
The Quote Builder	5
Building a New Quote	6
Quote Templates	
Adding More Connections	
Adding Bolt-ons	
Adding Hardware	
Share the Quote	
Live Quote Link	
The e-Contract	
Submitting a Quote	
Connection Schedule	
Hardware Orders	

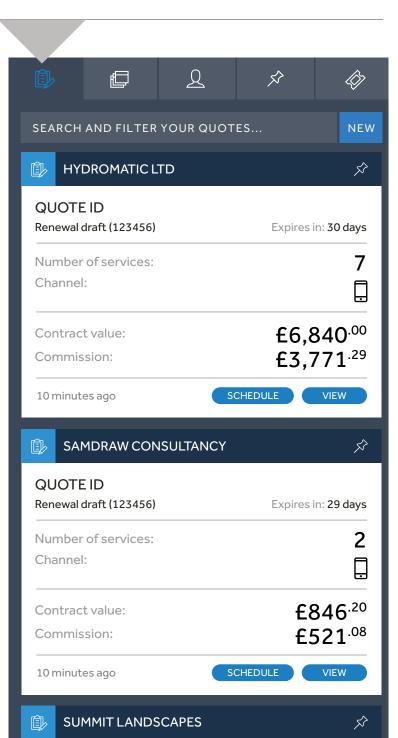
Introducing the Quote Builder

Being flexible and having the ability to tailor every deal is key to winning new business

Having control over how you build each deal means that you will always be competitive.

The brand new Quote Builder in v4 provides you with even more tools to stay ahead.

View all elements of the deal in a single window – no more switching between screens!



🕼 The Quote Builder

You can't miss the new Quote Builder – it sits in the top left corner of your screen

The quote feed shows all of your ongoing quotes.

You'll see a top-level overview with key information on each quote.

Quick links allow you to view each quote in more detail.

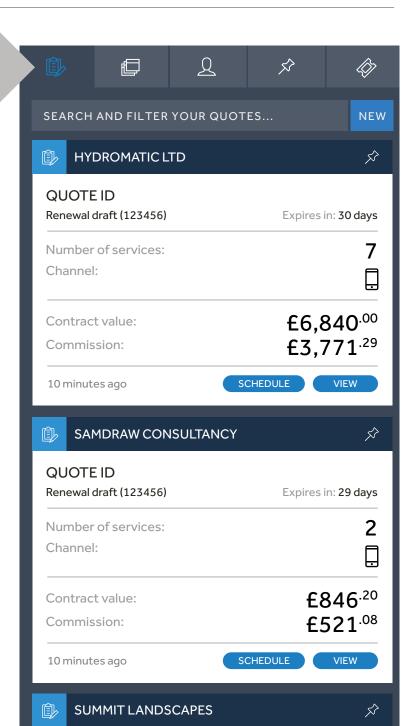


- **View** takes you into each individual quote.
- SCHEDULE
- **Schedule** opens up the connection schedule associated with each quote.

You can search for individual quotes and filter the results using the search box.

SEARCH AND FILTER YOUR QUOTES...

Tip: Users with access to the Quotes Dashboard can view a full list of quotes there!



NEW Building a New Quote

One-click quote creation for new and existing customers

NEW	

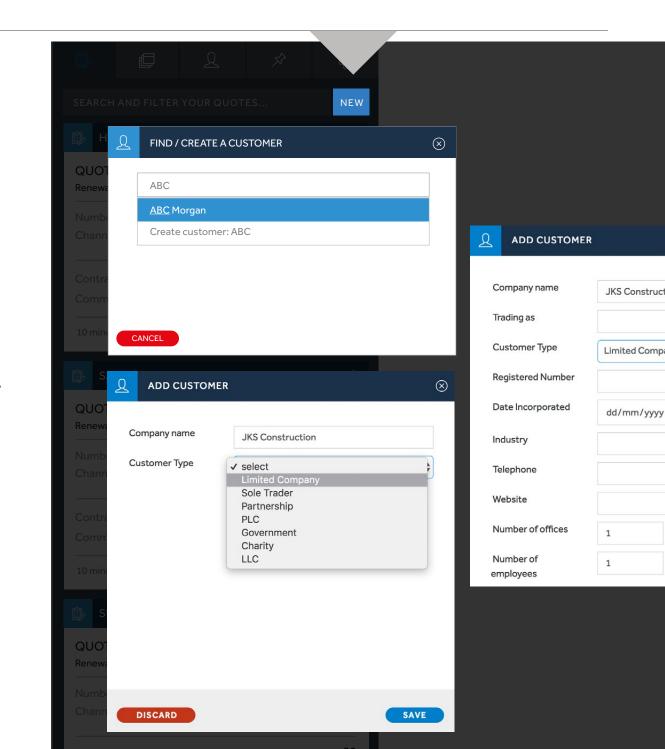
To create a new quote click the blue **New** button next to the search & filter bar.

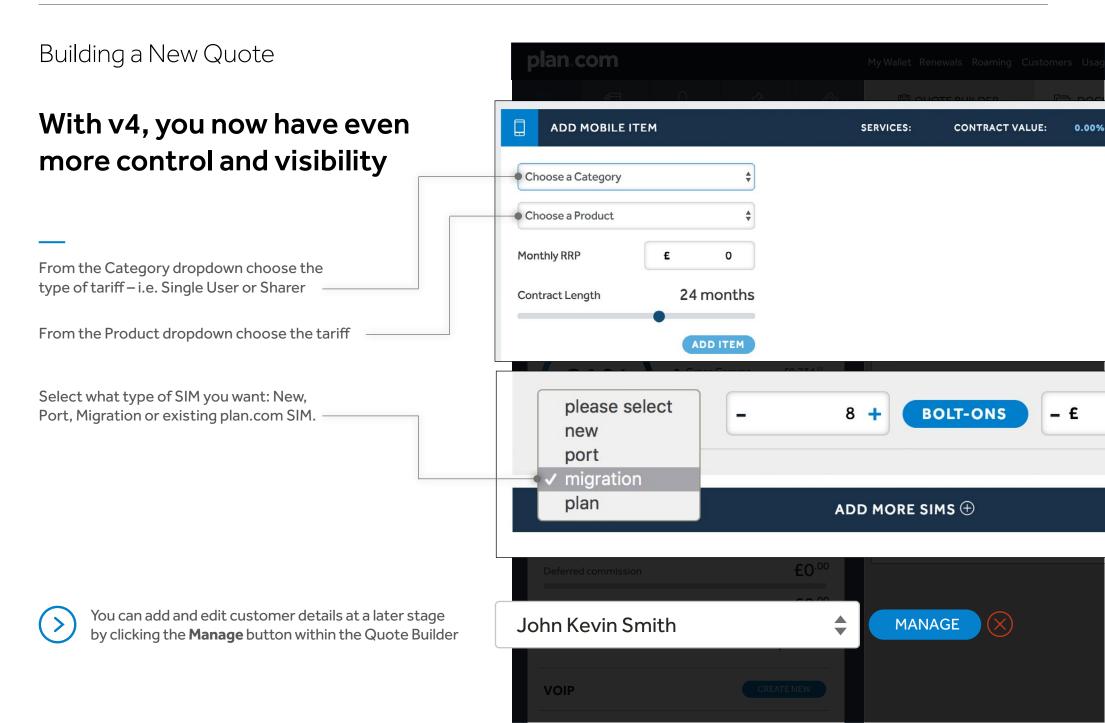
Enter the customer name and either select an existing customer or create a new one.

Either add in the customer details before creating the quote or click save to go straight to the quote builder page.

CANCEL

Press **Cancel** at any time to discard any changes.





Quote Templates

You can create templates for the deals you sell frequently to save time – you won't have to stack them over and over!

CREATE NEW

When creating a quote for an existing customer or newly created customer, click the **Create New** button on the left-hand side of the screen

Select either a blank quote or one of your saved templates

SAVE TEMPLATE

To save a template, build your deal using the Quote Builder and click **Save Template**

Name your template and click **Save**

plan.com		
<u>ۇ</u> ك	\$ <i>\beta</i>	📋 QUOTE BUILDER 📄 DOCI
JKS CONSTRUCTION LTD.		
John Kevin Smith	MANAGE	
#M-012345	CREATE NEW	
DELETE SAVE TEMPLATE		
CREATE NEW QUOTE		\otimes
Quote Reference		4 +
Quote Template	blank quote	ADD MORE S
		CREATE QUOTE
SAVE TEMPLATE		\otimes
Please enter a name for template		
	CREATEINEW	SAVE

Adding More Connections

You can now add mobile, MBB, VoIP and hardware to the same quote in a single screen

Add more SIMs on the same tariff by clicking **Add More SIMs**

ADD MORE SIMS 🕂

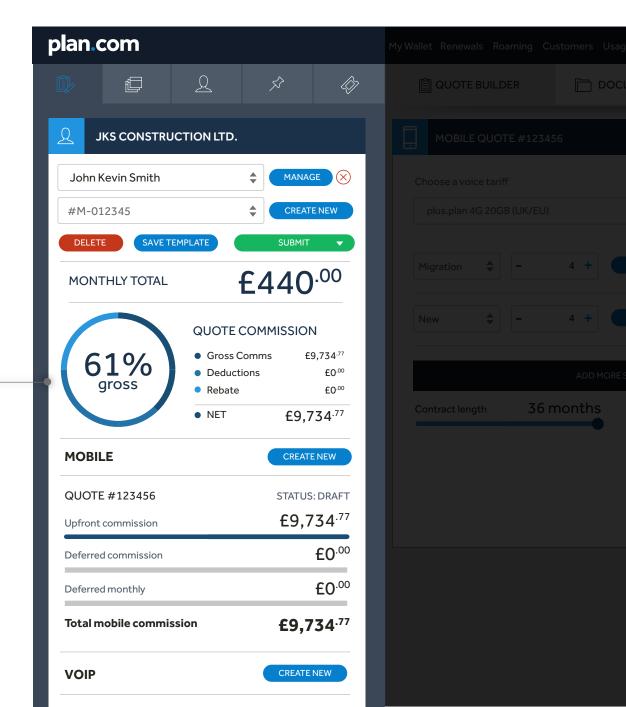
CREATE NEW

Add more connections on a different tariff by clicking **Create New** on the left-hand side

This creates a new Mobile Quote item to add into the deal.

The Wallet shows the Monthly Total as well as tracking the Quote Commission





Adding Bolt-ons

Bolt-ons can now be assigned to SIM types in the Quote Builder

This saves you having to add them in the Connection Schedule

BOLT-ONS

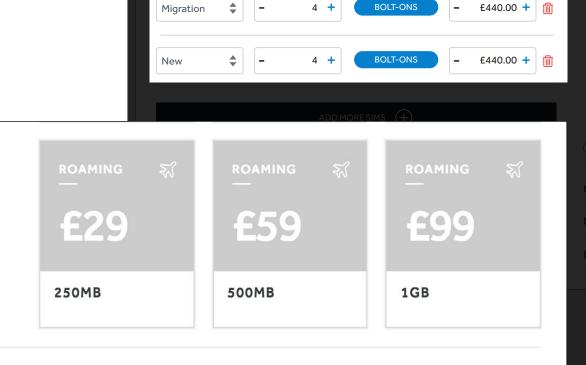
Click the blue **Bolt-ons** button to add them into the deal

ADD BOLT-ONS

Select the required bolt-on from the window and click **Add bolt-ons**

Business Zone - Monthly Data

Our monthly roaming data bolt-ons are perfect for business people on the move who want to stay connected. These monthly data roaming packages are available in three zones, covering mostof the globe, with different data allowances.



✓ 500MB WAS ADDED TO THE QUOTE.

A notification at the top of the page confirms

that the bolt-ons have been added

VIEW GUIDE

CANCEL

Adding Hardware

Adding harware has never been so easy

Add Hardware into the quote by clicking **Create New** from the options on the left-hand side

HARDWARE

CREATE NEW

Select the model and colour from the drop-down menus

Live stock levels are indicated for both O2-locked and SIM-free hardware

The **Wallet** keeps track of deductions showing you the net profit in the deal



Jo	hn Kevin Smith		ge 🗙	Choose a voice tariff	
2					
Ď					
plar	1.com			My Wallet Renewals Roaming Cust	С

Apple - iPhone	7 128GB	\$
Jet Black		\$
O2 locked		£562.00
	N STOCK - 20-99	
Quantity	1 +	ADD
SIM Free		£580 ^{.21}
11	N STOCK - 20-99	
Quantity	1 +	ADD
RESET		



VOIP	
МВВ	
HARDWARE	

Share the Quote

We've introduced a unique way for you to share quotes with your customers & get the contract signed using a live online proposal

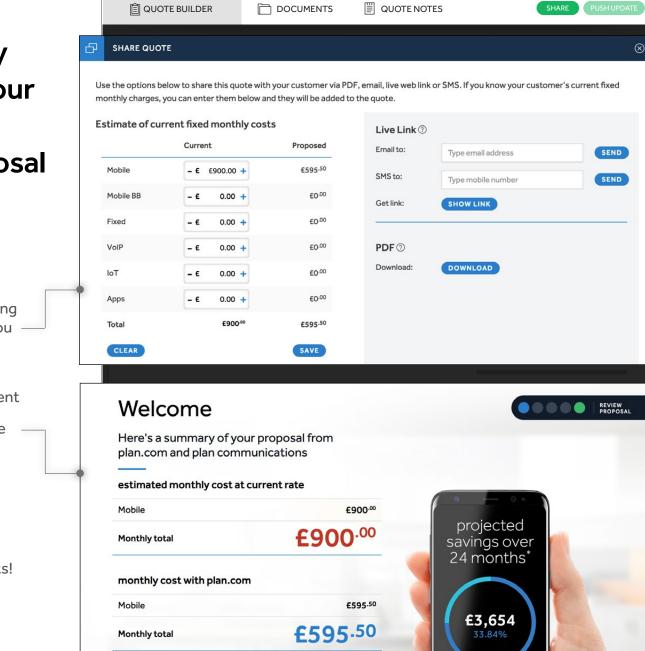
SHARE Click the green **Share** button in the top-right corner of your page

The pop up window allows you to enter a customer's existing costs so that you can highlight proposed savings should you — want to (this is optional)

Share the live quote via either email, SMS or by copying the link – a confirmation message will tell you it has been sent

The customer then clicks a link to view the live quote online

Make sure you click **Save** when adding current costs!



MyWallet Renewals Roaming Customers Usage Hardware Quotes Bar&Bolt-ons Reports Business

ŚT SURNAME 📒

Live Quote Link

A dual-branded intro page outlines some of the benefits of being a plan.com customer

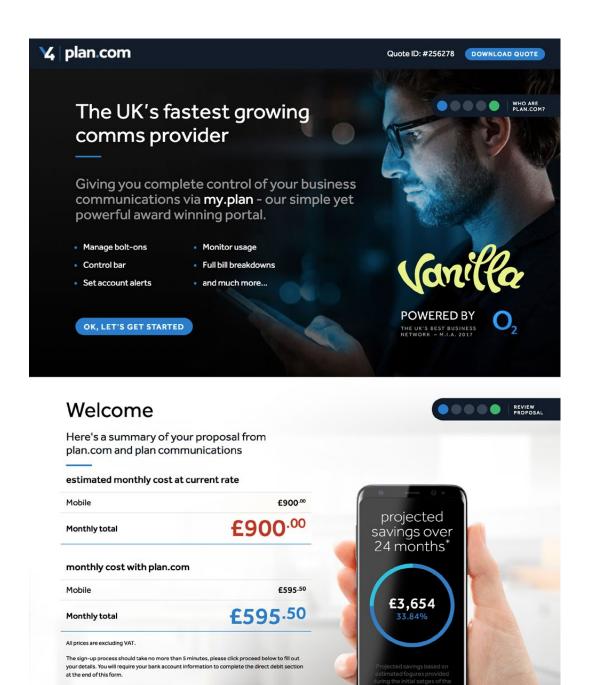
Quick links progress through the live quote document

If you've added them - an overview of current versus proposed costs highlight projected savings over the lifetime of the contract

A breakdown of tariffs & hardware provide the detail of the quote

The quote can be amended as you're talking to the customer, use the **Push Update** button to send any changes to them in real-time

The tariff details are expandable, click each element to expand and see more detail!



The proposal will not be confirmed until you sign and submit the e-contract

Live Quote Link

Customers can pre-sign the e-contract before the deal goes to our Underwriting team, which speeds up the whole process allowing you to close more deals!

The customer confirms their details and verifies their email address before clicking Confirm and Continue to unlock the e-contract and Direct Debit Mandate.

Once completed by the customer, the quote goes straight to Underwriting for approval without you having to submit

You also no longer have to verify the customer, this is all done by them!

plan.com

Quote ID: #256278 Dow

Confirm Details

Before we can issue an e-contract for signing, we need to confirm that we have the your business and verify your identity.

Please check that the details below are correct and make any amendments. When you are done, choose whether you to your email address or mobile number. When you receive the code enter t in the verification code box and click con move to the next step.

Customer type	Company number
Limited Company	\$
Company name	Your name
ABC Business	Please select your name from the list b
Address line 1	Address line 2
2 Lunn Avenue	
Address line 3	Address line 4
City	County
Kenilworth	
Postcode	
CV8 1DS	

onthly total

£50

E3,65

The e-Contract

From proposal to signature, v4 introduces seamless customer onboarding

The customer can set their marketing preferences and choose how these are received

By scrolling down they will be able to review the terms of the contract – they need to tick to agree with the T&Cs

Marketing Preferences Plan.com will use the personal data it collects from the Customer to provide the Customer with its products and services and to inform the Customer about various offers and promotions via email, post, SMS or telephone. Plan.com will process any personal data that it collects from the Customer in accordance with our Privacy Policy which is available on the Portal (http://www.plan.com/policies/). By placing an Order you are consenting to us sending you marketing materials. However, if you do not wish to receive marketing from us: via email please tick this box via post please tick this box via SMS please tick this box via telephone please tick this box CONTRACT **Terms and Conditions** 1.1. Unless stated to the contrary in this Order Form, the terms used in this Order Form shall have the same meaning as given to them in Business Customer Terms and Conditions. 1.2. The Business Customer Terms and Conditions and the Service Specific Conditions indicated below are each incorporated into, and form part of this Order Form: MOBILE SERVICES CONDITIONS (YOU MUST AGREE TO THE TERMS AND CONDITIONS OF THIS E-CONTRACT TO PROCEED WITH THE SIGN-UP PROCESS) 1.3. This Order Form shall become a binding agreement only following the earlier of either the date on which Plan.com signs the Order Form or the date on which the provision of the relevant Service commences.

 Mobile
 £595.50
 £3,654

 Monthly total
 £595.50
 £3,854

The e-Contract

They can review a high-level breakdown of all the contracted services

The details will automatically be populated, the customer just needs to agree the terms and click to Sign & Submit

MOBILE SERVICES SERVICE ITEM MONTHLY TOTAL MONTHLY TOTAL PRODUCT TARIFF TERM QTY PRICE VAT EXCL. VAT INCL. VAT plus.plan 4G 12GB 36 £50.00 £200.00 £40.00 £240.00 single user 4 tariff (UK/EU) Roaming Voice £100 £64.00 £384.00 24 £80.00 £320.00 roaming 4 voice Total: £520.00 £104.00 £624.00 Service Term Number of months from the Service Commencement Date. Installation Date The date your service becomes active on the network. Service Commencement The date this Order Form is signed or if later the date on which the Service commence. Date Sign contract SIGN YOUR DIRECT DEBIT THIS ORDER is dated 30/06/2017 (the "Commencement Date") BETWEEN: Print Name Print Name **Robert Noname** Email Address Email Address robertnoname@email.com Position Position Director Customer IP address Customer IP address 10.255.0.2 Date Date 30/06/2017 30/06/2017 I confirm that I am a representative of the company sanctioned to authorise this contract, which I have read and agree to the terms in full. **SIGN & SUBMIT**

The e-Contract

Finally the customer needs to complete the direct debit details and click **Submit**

A confirmation message lets them know that they have completed the process and outlines the next steps

Set up a Direct Debit	The Direct Debit Guarantee
Instruction to your bank or building society to pay by Direct Debit Account holder name	 This Guarantee is offered by all banks and building societies that accept instructions to pay Direct Debits.
Branch sort code	 If there are any changes to the amount, date or frequency of your Direct Debit plan.com will notify you 10 working days in advance of your account being debited or as otherwise agreed. If you request plan.com to collect a payment, confirmation of the amount and date will be given to you at the second second se
Bank/building society account number CHECK Signee name	 time of the request. If an error is made in the payment of your Direct Debit, by plan.com or your bank or building society, you are entitled to a full and immediate refund of the amount paid from your bank or building society - If you receive a refund you are not entitled to, you must pay it back when plan.com asks you to. You can cancel a Direct Debit at any time by simply contacting your bank or building society. Written confirmation may be required. Please also notify us.
If two or more persons are required to authorise debits on the account, a paper instruction must be completed. Please select 'Download' below and return the form to us.	Please pay plan.com Direct Debits from the account detailed in this Instruction subject to the safeguards assured by the Direct Debit Guarantee. I understand that this Instruction may remain with plan.com and, if so, details will be passed electronically to my bank/building society.
	 I confirm that I am the account holder, or a representative of the company sanctioned to authorise debits made from the account details above. Banks and building societies may not accept Direct Debit Instructions for some types of account.
	DOWNLOAD
estimated monthly cost at curr	rent rate
Thank you, we a	are nearly there!
	d payment has been set up.
Your plan.com partner will be in contact with you very shor	tly to discuss the next steps, including when you want your e connected.
Mobile	€595 .50
	£3,654

Submitting a Quote

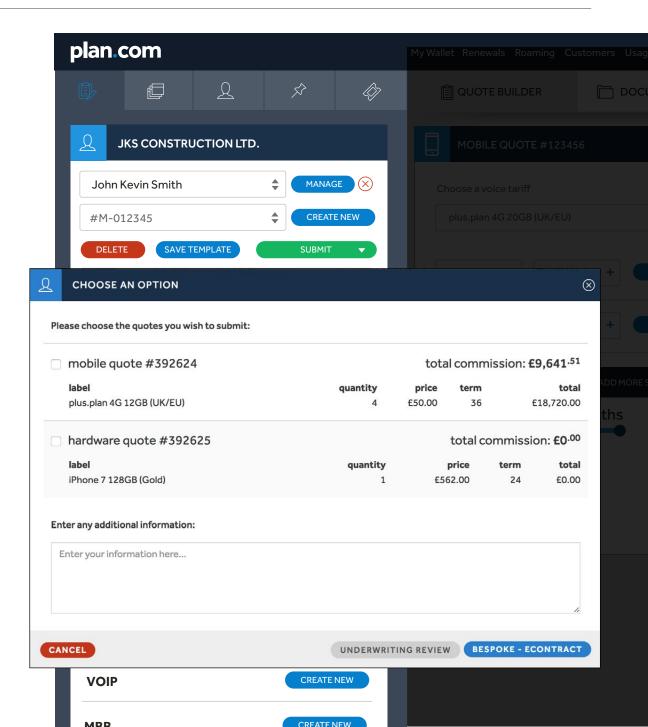
We've designed an even more efficient and effective way to submit quotes

Click the green **Submit** button and select **Send for Review** When submitting quotes you have two options:

- 1. Underwriting Review to credit check the deal
- 2. Bespoke for bespoke requests such as reduced tariff costs or additional funding

Tips:

- When submitting bespoke requests make sure to provide as much detail and supporting documents as possible
- The **Underwriting Review** button is inactive if any customer details are missing
 - There is no e-contract link in v4 all contracts are sent to the customer using the **Share** button



Connection Schedule

Once the deal has passed through Underwriting, the e-contract has been signed and the DD mandate completed, you'll need to complete the Connection Schedule and place the Hardware order

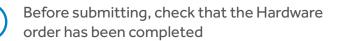
Click the green **Submit** button on the left and select Connection Schedule

There are two tabs in the top-right corner of the window:

- Mobile complete the Connection Schedule
- Hardware place your Hardware order

Complete the details:

- Name
- SIM card number
- Connection date
- PAC code



plan.com			Му	/Wallet Renewals R	oaming Cust	tomers Usage Ha	ırdware Quo	otes Bar&
ê e	2	Ŕ	Ŵ					
	JCTION LTD).						
John Kevin Smith		MANAC	GE X					
#M-012345		¢ CREAT	ENEW					
DELETE SAVE T	EMPLATE	SUBMIT						
MONTHLY TOTAL		FOR REVIEW	DULE	Migration 🔶	-			- £440.0
\square	QUOTE	ECOMMISSION		New 🚔] [-			- £440.0
EDIT CONNECTION SCHEDULE							\otimes	
23456 connectior	n schedi	ule				MOBILE HARDW	ARE	
Package	Name & type		Number& ser	ial	Connection	date & PAC code		
 plus.plan 4G 8GB (UK/EU) (NEW) World Explorer 	Name		Number	0123456789	Connects	28/03/2017		£
	Status	Configure	SIM		PAC			£15,8
plus.plan 4G 8GB (UK/EU) (NEW)	Name		Number	0123456789	Connects	28/03/2017		
	Status	Configure	SIM		PAC			
plus.plan 4G 8GB (UK/EU) (NEW)	Name		Number	0123456789	Connects	28/03/2017		
	Status	Configure	SIM		PAC			
plus.plan 4G 8GB (UK/EU) (NEW)	Name		Number	0123456789	Connects	28/03/2017		
	Status	Configure	SIM		PAC			
BACK TO QUOTES					APPLY CH	ANGES CONNECT SEL	ECTED	
HARDWARE		CREATE	NEW					
RECYCLING		CREATE	NEW					
FIXED/DATA		CREATE	NEW					
ΙΟΤ		CREATE	NEW					

Hardware Orders

Live pricing information, stock updates, device specs and guides, and images to make sure you get what you want, when you want it

There are two tabs in the top-right corner of the window:

- Mobile complete the Connection Schedule
- Hardware place your Hardware order

Complete the details using the drop-down menus:

- Delivery type select either standard, before noon or Saturday deliveries
- Delivery date submit by 5.30pm for next day deliveries
- Delivery address either to your office or directly to the customer

When making any changes click Apply Changes
and then Connect Selected to complete the process

		plan.	com				My Wallet Re	enewals Roamir	g Cus
					¢ CRE				
		MON	THLY TOTAL		FAA(ion 🜲 🗖	
								×)
			1,0	• Dedu	ictions	E0.00	10BILE H	ARDWARE	
	NECTION SCHEDULE			• Dedu	ictions	£0.00		(∂ 6 m
123456 _{Quantity}	NECTION SCHEDULE		ule Stock level	• Dedu	ictions	EO Price (each) £485.00	MOBILE H	(
123456 _{Quantity}	Connection Label Apple iPhone 7 32GB – Black Standard: £0 Standard: £0 Before noon: £10		Stock level	 Dedu 20-99 28/03/2017 	ictions IIIIIIIIIIIIIIIIIIIIIIIIIIIIIIIIIIII	EU ^{su} Price (each)	MOBILE	E HARDWARE Price total	
123456 Quantity 8	Connection Label Apple iPhone 7 32GB – Black Standard: £0 Standard: £0		Stock level		ictions IIII	E0 50 Price (each) £485.00	MOBILE	HARDWARE Price total £3,880.00	
123456 Quantity 8	Connection Label Apple iPhone 7 32GB – Black Standard: £0 Standard: £0 Before noon: £10		Stock level		ictions 	E0 50 Price (each) £485.00	MOBILE	HARDWARE Price total £3,880.00	
123456 Quantity 8	Connection Label Apple iPhone 7 32GB – Black Standard: ΕΟ Standard: ΕΟ Before noon: Ε10 Saturday: Ε20		Stock level		itions IIII	E0 50 Price (each) £485.00	MOBILE	HARDWARE Price total £3,880.00	
123456 Quantity 8 Delivery type	Connection Label Apple iPhone 7 32GB – Black Standard: ΕΟ Standard: ΕΟ Before noon: Ε10 Saturday: Ε20		Stock level			E0 50 Price (each) £485.00	MOBILE 5 Please select	E HARDWARE Price total £3,880.00	6 m

More v4 training materials are available

Download PDF guides and videos by visiting <u>www.plan-guides.com</u>

plan.com